



1,495 & 2,415 SF END CAP SPACES FOR LEASE

DEMOGRAPHICS

	1 mile	3 miles	5 miles
Estimated Population	5,467	50,941	104,696
Avg. Household Income	\$102,474	\$125,480	\$123,413

- Arguably the #1 regional market in the metropolitan area
- Center includes Aldi and JC Penney anchors on a major commercial intersection in the Kansas Clty/Liberty, MO trade area
- Join over one million sq ft of traffic generators at this intersection including JC Penney, Kohl's, Home Depot, Walmart Supercenter, Super Target, Bed Bath & Beyond, Sprouts, Best Buy, and many others
- The City of Liberty is recognized by CNN/Money Magazine as the 7th Best Place to Live in America

CLICK HERE TO VIEW MORE LISTING INFORMATION

For More Information Contact:Exclusive AgentsTONY DETOMMASO | 816.412.7308 | tdetommaso@blockandco.comDAVID BLOCK | 816.412.7400 | dblock@blockandco.com

Block & Company, Inc., Realtors | 605 W. 47th Street, Ste. 200, Kansas City, MO 64112 | 816.753.6000 | www.blockandco.com

nation furnished regarding property for sale or lease is from sources deemed reliable, but no warrantly or representation is made as to the accuracy thereof and the same is subject to errors, omissions, chances of prices, rental or other conditions, prior sale or lease or withdrawal without not




SPACE PHOTOS










Block & Company, Inc., Realtors | 605 W. 47th Street, Ste. 200, Kansas City, MO 64112 | 816.753.6000 | www.blockandco.com

All information furnished regarding property for sale or lease is from sources deemed reliable, but no warranty or representation is made as to the accuracy thereof and the same is subject to errors, omissions, changes of prices, rental or other conditions, prior sale or lease or withdrawal without



SPACE PHOTOS



Block & Company, Inc., Realtors | 605 W. 47th Street, Ste. 200, Kansas City, MO 64112 | 816.753.6000 | www.blockandco.com

All information furnished regarding property for sale or lease is from sources deemed reliable, but no warranty or representation is made as to the accuracy thereof and the same is subject to errors, ornissions, changes of prices, rental or other conditions, prior sale or lease or withdrawal without n



AERIAL

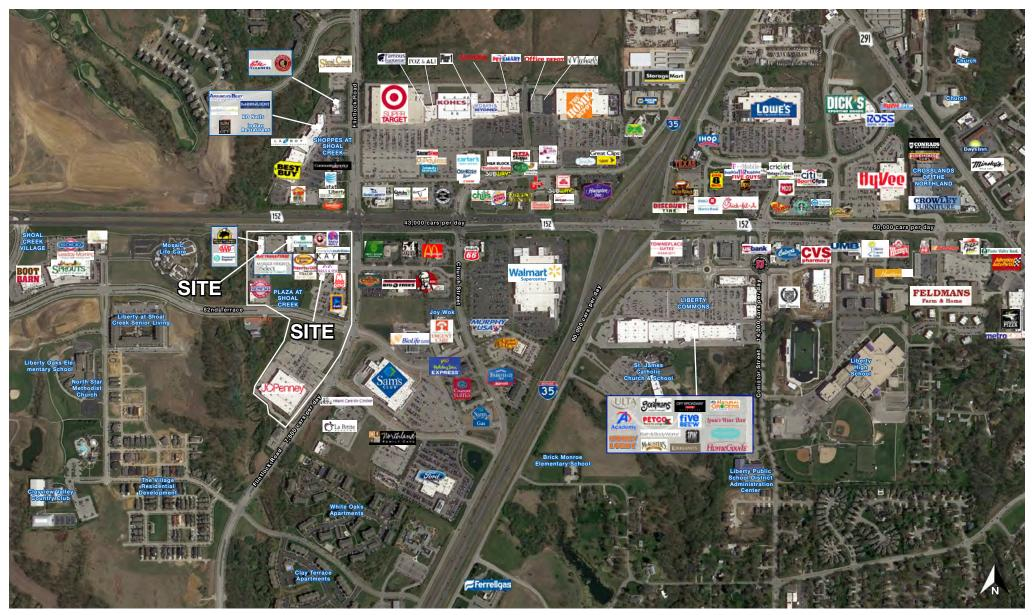


Block & Company, Inc., Realtors | 605 W. 47th Street, Ste. 200, Kansas City, MO 64112 | 816.753.6000 | www.blockandco.com





AERIAL

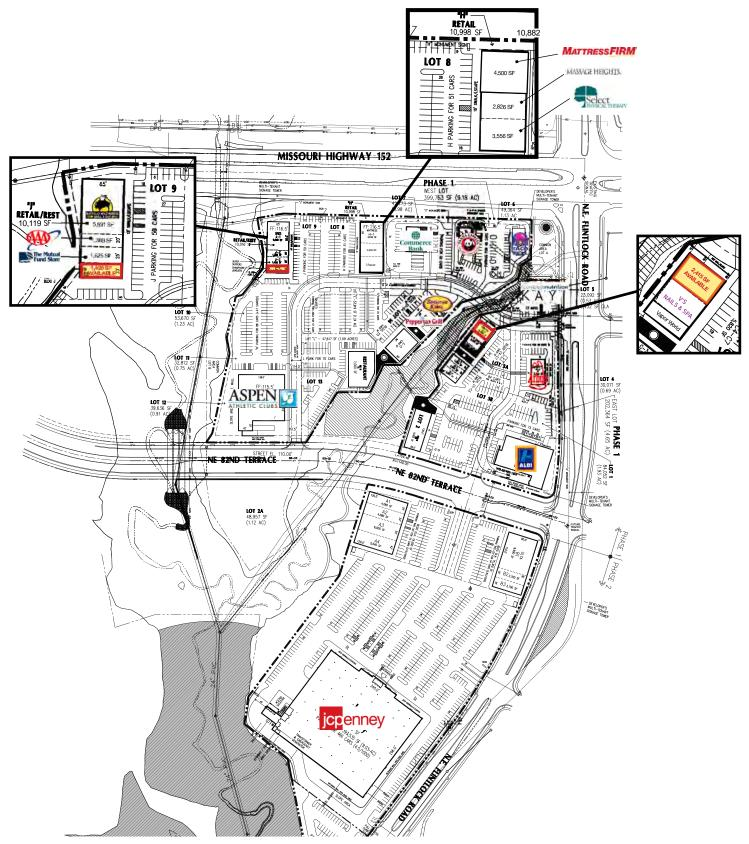


Block & Company, Inc., Realtors | 605 W. 47th Street, Ste. 200, Kansas City, MO 64112 | 816.753.6000 | www.blockandco.com





SITE PLAN



Block & Company, Inc., Realtors | 605 W. 47th Street, Ste. 200, Kansas City, MO 64112 | 816.753.6000 | www.blockandco.com

All information furnished regarding property for sale or lease is from sources deemed reliable, but no warranty or representation is made as to the accuracy thereof and the same is subject to errors, omissions, changes of prices, rental or other conditions, prior sale or lease or withdrawal without n



CO-TENANTS









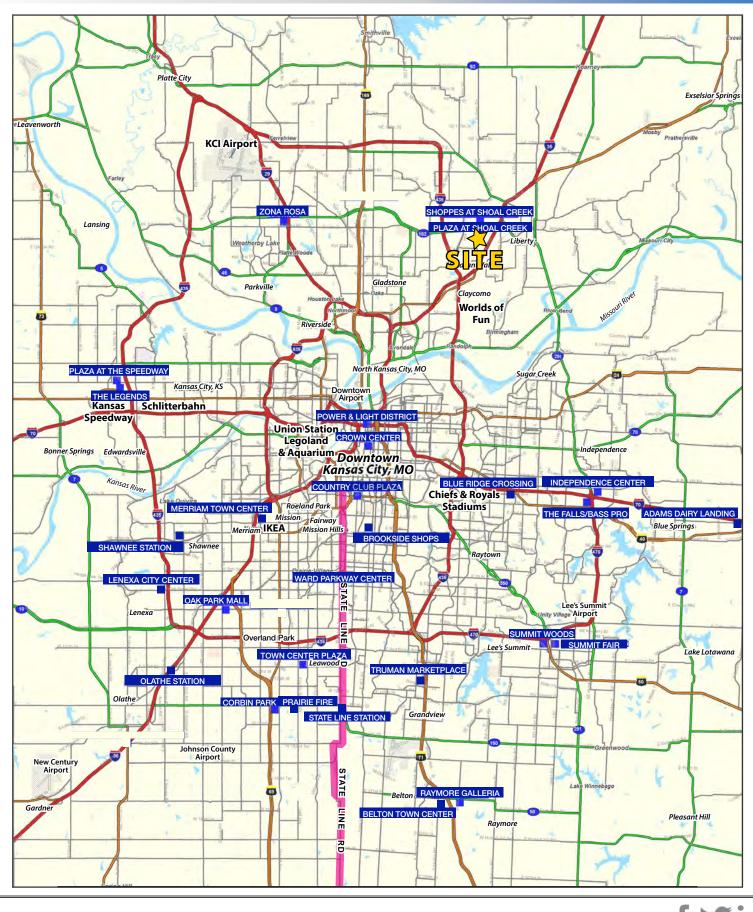




Block & Company, Inc., Realtors | 605 W. 47th Street, Ste. 200, Kansas City, MO 64112 | 816.753.6000 | www.blockandco.com

All information furnished regarding property for sale or lease is from sources deemed reliable, but no warranty or representation is made as to the accuracy thereof and the same is subject to errors, ornissions, changes of prices, rental or other conditions, prior sale or lease or withdrawel without no

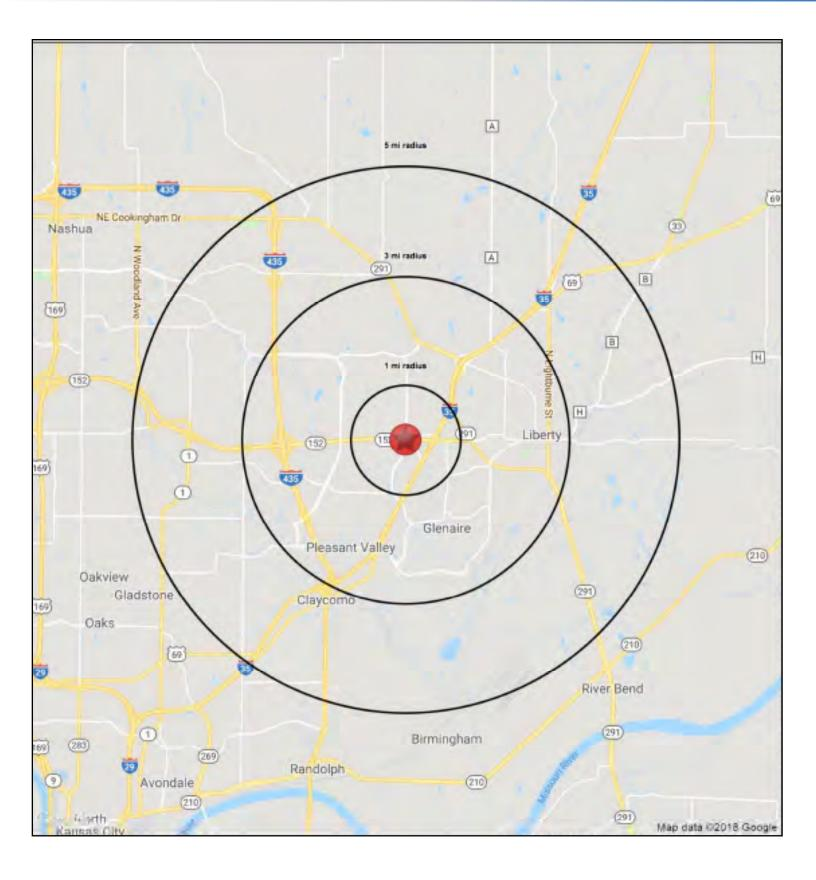




Block & Company, Inc., Realtors | 605 W. 47th Street, Ste. 200, Kansas City, MO 64112 | 816.753.6000 | www.blockandco.com

All information furnished regarding property for sale or lease is from sources deemed reliable, but no warranty or representation is made as to the accuracy thereof and the same is subject to errors, omissions, changes of prices, rental or other conditions, prior sale or lease or withdrawal without no





Block & Company, Inc., Realtors | 605 W. 47th Street, Ste. 200, Kansas City, MO 64112 | 816.753.6000 | www.blockandco.com

Al information furnished regarding property for sale or lease is from sources deemed reliable, but no warranty or representation is made as to the accuracy thereof and the same is subject to errors, omissions, changes of prices, rental or other conditions, prior sale or lease or withdrawal without not



8304 N Oxford Ave	1 mi	3 mi	5 mi
Kansas City, MO 64158	radius	radius	radius
Population			
2023 Estimated Population	5,467	50,941	104,696
2028 Projected Population	5,634	52,559	109,963
2020 Census Population	5,393	50,031	102,674
2010 Census Population	3,246	41,624	86,742
Projected Annual Growth 2023 to 2028	0.6%	0.6%	1.0%
Historical Annual Growth 2010 to 2023	5.3%	1.7%	1.6%
2023 Median Age	33.9	36.4	36.8
Households			
2023 Estimated Households	2,327	19,425	39,967
2028 Projected Households	2,442	20,446	42,738
2020 Census Households	2,273	18,821	38,676
2010 Census Households	1,332	15,275	32,404
Projected Annual Growth 2023 to 2028	1.0%	1.1%	1.4%
Historical Annual Growth 2010 to 2023	5.7%	2.1%	1.8%
Race and Ethnicity			
2023 Estimated White	80.4%	83.0%	81.8%
2023 Estimated Black or African American	8.6%	6.2%	7.0%
2023 Estimated Asian or Pacific Islander	4.0%	3.7%	3.3%
2023 Estimated American Indian or Native Alaskan	0.3%	0.3%	0.3%
2023 Estimated Other Races	6.8%	6.8%	7.5%
2023 Estimated Hispanic	6.4%	6.1%	7.1%
Income			
2023 Estimated Average Household Income	\$102,474	\$125,480	\$123,413
2023 Estimated Median Household Income	\$96,537	\$107,146	\$102,958
2023 Estimated Per Capita Income	\$43,674	\$48,033	\$47,228
Education (Age 25+)			
2023 Estimated Elementary (Grade Level 0 to 8)	1.3%	2.1%	1.7%
2023 Estimated Some High School (Grade Level 9 to 11)	1.6%	2.4%	3.1%
2023 Estimated High School Graduate	24.8%	23.0%	23.9%
2023 Estimated Some College	18.1%	21.7%	22.4%
2023 Estimated Associates Degree Only	9.0%	9.1%	9.4%
2023 Estimated Bachelors Degree Only	31.4%	27.0%	25.7%
2023 Estimated Graduate Degree	13.6%	14.8%	13.7%
Business			
2023 Estimated Total Businesses	426	1,706	2,662
2023 Estimated Total Employees	4,582	14,581	23,933
2023 Estimated Employee Population per Business	10.7	8.5	9.0
2023 Estimated Residential Population per Business	12.8	29.9	39.3

©2023, Sites USA, Chandler, Arizona, 480-491-1112 Demographic Source: Applied Geographic Solutions 4/2023, TIGER Geography - RS1

This report was produced using data from private and government sources deemed to be reliable. The information herein is provided without representation or warranty

page 1 of 1